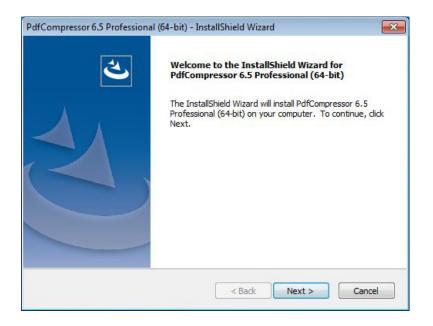


INSTALLATION GUIDE



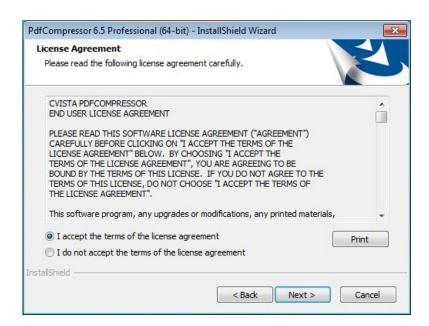


STEP 1

To start PdfCompressor installation, double click on the installation executable.

You will see the dialog box on the left.

Click Next.



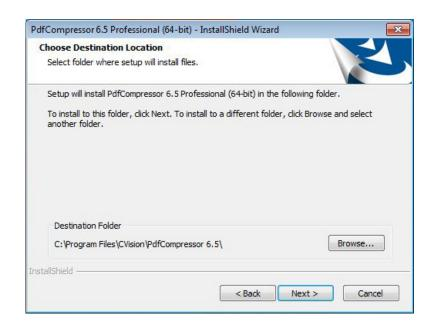
STEP 2

Read the License Agreement in the following window.

You can also print it for later use.

If you agree to the terms of the license agreement, select the option.

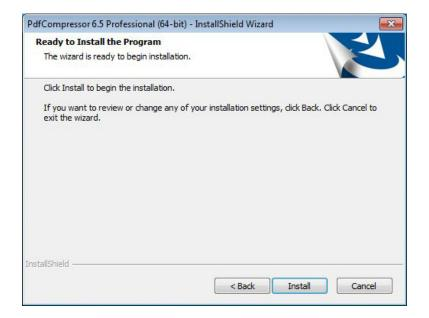
Click Next.



STEP 3

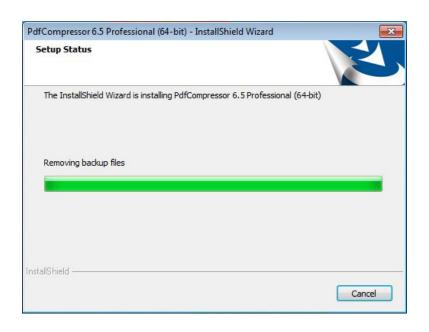
Select the directory of where you want PdfCompressor to be installed by clicking Browse.

You can leave it in the default directory and click Next.



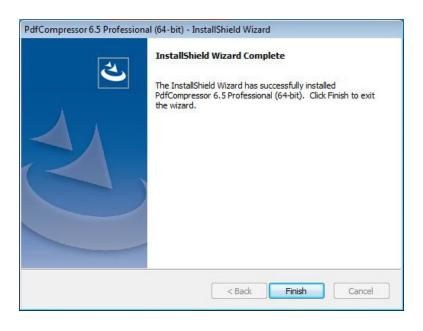
STEP 3

Once you are ready, click Install to start the installation process.



STEP 4

Wait for the installation to complete or click Cancel at any point to stop it.



STEP 5

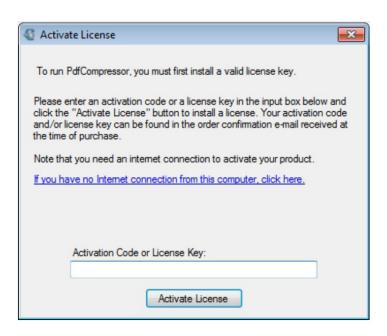
Click Finish.



STEP 6

After the installation is complete you are given a choice to either **Activate the Software** or **Evaluate the Software**. If you choose to **Evaluate the Software** you will be able to use PdfCompressor up to 15 days, with a limit of 5000 pages to compress.

Please note that each compressed page will have a watermark in the evaluation mode.



STEP 7A

Click Activate the Software to install a license for PdfCompressor. Input the activation code or license key into the Activation Code or License Key field and click Activate License. It is advised that you copy and paste the license key from the email you have received after purchasing PdfCompressor. Follow any prompts or instructions you see after clicking Activate License. Please note that you must have an internet connection to activate the license.



STEP 7B

If you do not have an internet connection from this computer, you can request a license by e-mail instead from any computer. To do so, click on the **If you have no internet connection from this computer, click here** link. Copy the Host ID and e-mail it to **pdflicense@cvisiontech.com** along with your original order confirmation email. You will receive a license file within 24 hours during business days. Copy the license file to the machine with PdfCompressor installed and double click it to install the license.